

# THE NEW S-FIRE SELK 1500SF2 LED EMERGENCY



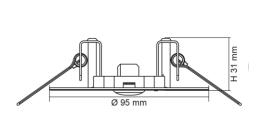


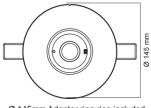


**Application**: Commercial interior spaces, ideal for office and shopping centres

## Design:

- Remote control gear with integral LiFePO4 battery
- 1.2m flex and plug included for easy termination
- Durable polycarbonate body
- Designed for a 70mm cut-out and includes a 145mm adaptor ring for up to 135mm cut-out
- Energy efficient 4 watt LED





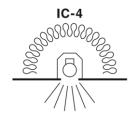
Ø 145mm Adaptor ring ring included to suit a max. Ø135mm cut out





### Performance:

- Compliant to AS2293
- Non-maintained
- D63 emergency classification
- 4 watt system power
- Double Insulated design
- 16 hours charge time
- Deep discharge protection
- Intelligent automatic recharge function
- RCM registered



Luminaire only







# THE NEW S-FIRE SELK1500SF2 LED EMERGENCY

### **ORDERING SPECIFICATION**

Model No. Wattage (W) Emerg/Class

SELK1500SF2 4 D63

**Accessories** 

Included adaptor ring









Issue May 2018 copyright SAL

